

ASX: ABX

## Quarterly report and activity statement 3 months to 31 March 2023

## **Highlights**

Rare earth elements: Highest reported extractions via desorption from any clay-hosted project in Australia

Resources tripled to 13.9Mt averaging 507ppm TREO-CeO<sub>2</sub> and 705ppm TREO at 250ppm TREO-CeO<sub>2</sub> cut-off grade. This deposit is a confirmed ionic adsorption clay rare earths resource, possibly the first of its type confirmed in Australia

Updated resource is from less than 20% of the 35km<sup>2</sup> REE extension area currently being drilled for next resource upgrade planned in May

Alcore (Production of hydrogen fluoride and aluminium fluoride from aluminium smelter waste): completed basic engineering design of pilot plant

Received the \$3.3M first instalment of the previously announced \$7.5M in grant funding under the Federal Government's Modern Manufacturing Initiative (MMI)

Completed basic engineering design for pilot plant. Advanced discussions are in progress with suppliers regarding the detailed engineering design

Lab bath reactor MkII ordered, which will expedite process development

Bauxite Operations: Planning to be mining in Tasmania from Q3 2023 and Queensland from H1 2025

For the DL130 Project in Tasmania, the Environmental Effects Report was submitted to the EPA

For the Binjour Project in Queensland, design of the mine and Bundaberg port was progressed.

## Corporate

Group available cash at quarter end was \$4.48 million

ABx securities total 223,590,814 ordinary shares and 78,820,500 quoted options

ABx Group (ASX: ABX) is a uniquely positioned, high-tech Australian company delivering materials for a cleaner future.



## Rare Earth Elements (REE) Exploration: Highest reported extractions via desorption from any clay-hosted project in Australia

- 71 desorption tests on rare earth element (REE) samples from Deep Leads / Rubble Mound deposit in northern Tasmania were conducted by ANSTO at Lucas Heights in Sydney, which has extensive experience in metallurgical testing of clay-hosted rare earth deposits worldwide. Tests were conducted at 'standard' desorption conditions of 0.5 M ammonium sulfate at pH 4, which are low-acid, low-cost processing conditions for ionic adsorption clay (IAC) rare earth deposits.
- The extractions of contained rare earths ranged from 24% to 83% for the resources area, and 73% of the samples from the more closely drilled Deep Leads project area averaged 50% extraction. These are the highest extractions under these conditions reported from any clay-hosted project in Australia. Low-cost processing is crucial for IAC rare earth deposits, and industry processing experts indicate that low-cost processing can only be achieved using desorption with low acid consumption.
- An upgraded mineral resource estimate for the Deep Leads / Rubble Mound project was released<sup>1</sup>. Resources increased by 350% from the maiden resource estimate to **13.9Mt @ 507ppm TREO-CeO<sub>2</sub> and 705ppm TREO** at a cut-off grade of 250ppm TREO-CeO<sub>2</sub>. The cut-off grade was increased from the 200ppm TREO-CeO<sub>2</sub> used in the maiden resource estimate<sup>1</sup>.
- Application of a higher cut-off grade naturally reduced average resource thickness from 7.8m to 7m, but assays are pending for recent thicker intersections for the next resource upgrade.
- The area covered by the updated resource estimate has doubled to 5.7km<sup>2</sup>, which is 16% of the 35km<sup>2</sup> prospective area currently identified for future resource expansion drilling
- Market discussions with several potential customers endorsed the ABx strategy of producing a mixed rare earth carbonate for sale to existing processing plants. ABx's IAC rare earths are attractive, with low radioactivity and high heavy rare earths, which are needed for permanent magnets
- An extensive drilling campaign was conducted from mid-January throughout the quarter and into April, with 135 holes drilled totalling over 1,150 metres<sup>2</sup>.
- Assay results are being received every few weeks.
- **Exploration lease applications** covering the 16km extension from Deep Leads to the Wind Break rare earths discovery and other key areas in northern Tasmania / Rubble Mound are in progress, which will expand the rare earths target area from 35km<sup>2</sup> to more than 100km<sup>2</sup>.

<sup>&</sup>lt;sup>1</sup> ASX announcement 20 March 2023. See Qualifying Statement on page 9

<sup>&</sup>lt;sup>2</sup> ASX announcements 23 January 2023, 2 February 2023, 20 March 2023



## **ABx Rare Earths Strategy**

Rare earths have many applications in a wide variety of industries. Permanent magnets are the most valuable application, representing over 90% of the total value of rare earths consumption. Permanent magnets are used in electric vehicles, wind turbines, smartphones and military applications. The four most important rare earths for permanent magnets are neodymium, praseodymium, dysprosium and terbium. Furthermore, the demand for these four 'supermagnet' rare earths is predicted to grow faster than for other rare earths. Prices for these rare earths have risen significantly in the last two years (Figure 1).

Globally, most rare earths are sourced from hard-rock mines. These typically require large, costly processing plants and a significant lead time to reach production.

A less common source of rare earths is ionic adsorption clay (IAC) deposits, which have historically been mined only in southern China. A major advantage of IAC deposits is that the rare earths can be extracted from the clay via a low-cost desorption process. Secondly, they often exist at shallow depth. These advantages enable a project to be developed rapidly and at lower cost. Furthermore, IAC deposits typically contain a higher proportion of heavy rare earths compared to hard rock deposits, and low concentrations of radioactive elements such as uranium and thorium.

ABx has discovered rare earth accumulations within our bauxite tenements in northern Tasmania (Figure 2), and is the first company to discover rare earths in Tasmania.

ABx engaged Australian Nuclear Science and Technology Organisation (ANSTO) to conduct desorption tests, which found the highest extractions under relatively neutral conditions reported from any clay-hosted project in Australia<sup>3,4</sup>. This proves the mineralisation at Deep Leads / Rubble Mound to be of the IAC variety. Low-cost processing is crucial for clay-hosted rare earth deposits, and industry processing experts indicate that low-cost processing can only be achieved using desorption with low acid consumption. This puts ABx at the forefront for investors and countries seeking to diversify rare earths supply.

Following these excellent discovery and processing results, ABx has built significant momentum and will continue to conduct further exploration, which will include targeting new areas within its tenements that have geological features considered prospective for additional rare earths.

The ABx strategy is to produce a mixed rare earth carbonate that can be sold to existing refineries to increase their production. The ABx carbonate will be high in heavy rare earths and low in radioactive elements, which is expected to be attractive to many prospective customers. Market discussions with several potential customers endorse this strategy.

<sup>&</sup>lt;sup>3</sup> ASX announcement 31 May 2022

<sup>&</sup>lt;sup>4</sup> ASX announcement 2 February 2023



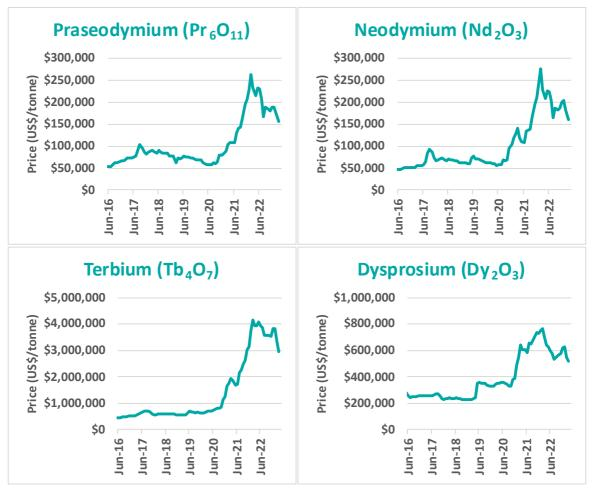


Figure 1: Prices for permanent magnet rare earths have increased significantly in the last two years (source: Kitco)

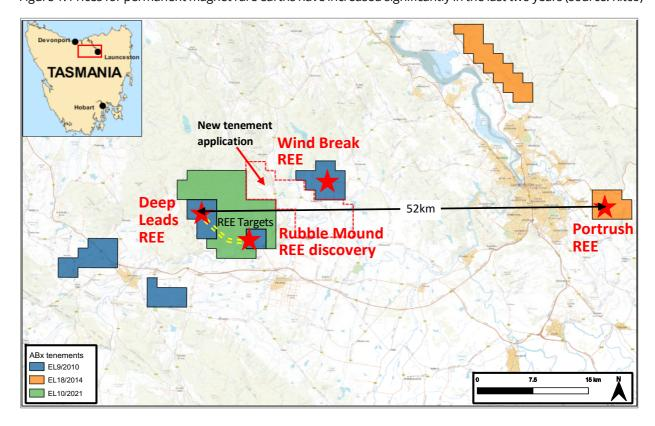


Figure 2: ABx leases in the 52 km wide REE province, including the new exploration licence application covering the area between Deep Leads and the Wind Break rare earths discovery located 16km ENE of Deep Leads.



## ALEXE (83%-owned by ABx): completed basic engineering design of pilot plant

- Alcore received the \$3.3M first instalment of the previously announced \$7.5M<sup>5</sup> in grant funding under the Federal Government's Modern Manufacturing Initiative (MMI)<sup>6</sup>. In addition, Alcore has agreed with the Department of Industry, Science, Energy and Resources to include activities relating to its pilot plant at the Alcore Technology Centre to the MMI project plan. Alcore will match the grant funding dollar-for-dollar for the project. The pilot plant is being designed to recover fluorine from 'excess bath', an aluminium smelter waste product, to produce hydrogen fluoride.
- For the pilot plant, a hazard and operability (HAZOP) study was conducted, and the basic engineering design was completed. Advanced discussions are in progress with suppliers regarding the detailed engineering design and delivery schedule for components. Alcore staff are working on the site preparation, including with contractors for civil and electric infrastructure work, and with local authorities for all necessary permits and approvals. The facility will occupy the entire the back section of the Alcore Technology Centre in Berkeley Vale, NSW.
- An international supplier was identified that could manufacture a reactor that employs state-of-the-art technology to enhance process mixing, which is a critical aspect of the process. The reactor and associated infrastructure were ordered, and delivery is expected by August. This lab bath reactor MkII will be superior to the lab bath reactor MkI that was used in 2022.
- Experiments will be conducted on the lab bath reactor MkII in parallel with pilot plant construction. It is expected that results from the lab bath reactor MkII will confirm that the process achieves high fluorine yield, which will expedite the process development.

### **Alcore Strategy**

Hydrogen fluoride is an essential chemical for the production of fluorocarbons and aluminium fluoride. Aluminium fluoride is an essential chemical for aluminium production.

Hydrogen fluoride is mainly produced from fluorspar, which is obtained from the mineral fluorite. Fluorspar is relatively high cost and has been identified as a critical material by the USA, Europe, Japan and Canada.

Australia does not mine any fluorite, or produce any fluorspar, hydrogen fluoride or aluminium fluoride, and so must import all its requirements. The Australian demand for hydrogen fluoride is small, and it is imported at high cost. Conversely, Australia is a significant producer of aluminium and so its demand for aluminium fluoride is high.

Australia is the largest producer of primary aluminium metal without its own domestic aluminium fluoride production, so Australian aluminium smelters rely entirely on imported

<sup>&</sup>lt;sup>5</sup> ASX announcement 29 April 2022. Note: Actual grant is \$7,582,966.

<sup>&</sup>lt;sup>6</sup> The grant provides for up to 50% of eligible project expenditure. See https://business.gov.au/grants-andprograms/mmi-manufacturing-translation-stream-recycling-and-clean-energy-round-2



aluminium fluoride. This is typically more than 80% from China, but this proportion was only 40% in 2021 when China production was lower, illustrating the supply risks (Figure 6). Aluminium fluoride prices have been above US\$1,350/t for the last 16 months (Figure 7).

Most modern aluminium smelters produce excess bath, for which the only meaningful market is new smelters, which require bath to commence operations. Aluminium industry forecasts suggest that the global bath market will increasingly be in surplus, because far fewer new smelters are being constructed. All of the major global aluminium producers are eager for alternative applications for excess bath, to avoid the unpalatable options of on-site storage or landfill.

Alcore has developed a world-first process to recover hydrogen fluoride from aluminium smelter bath. This can be combined with aluminium hydroxide to produce aluminium fluoride. Alcore is also investigating the use of dross (another aluminium smelter waste) and bauxite as alternatives to aluminium hydroxide as the source of aluminium. The use of dross or bauxite would further lower the production cost.

Alcore intends to construct commercial hydrogen fluoride and aluminium fluoride plants in Bell Bay, Tasmania. The aluminium source for the initial aluminium fluoride production is likely to be aluminium hydroxide, as this is less risk and allows a faster path to production. Subsequent production may use aluminium from dross or bauxite to further improve the financial and environmental outcomes.

The initial plant is proposed to transform 1,600 tonnes per year of aluminium smelter bath into hydrogen fluoride and other industrial chemicals. A proportion of the hydrogen fluoride will be further processed to aluminium fluoride. The relative amounts of hydrogen fluoride and aluminium fluoride produced can be optimised to suit market demand. Alcore's longer term plan is to expand the plant by 15 times, which will process all of Australia's aluminium smelter bath, and supply more than 80% of Australia's aluminium fluoride requirements.

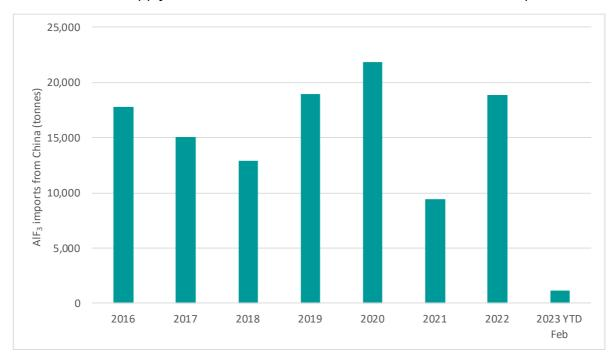


Figure 6: Imports of aluminium fluoride from China into Australia (source: China Customs Statistics)





Figure 7: Aluminium fluoride monthly prices FOB China (source: China Customs Statistics)

## **Bauxite Operations**

### Sunrise Bauxite Project: Binjour, Queensland

- The Binjour mine infrastructure layout plan has been drafted and the preliminary selection of operational mine equipment has commenced.
- Modifications of the infrastructure designs of the operational site at the Bundaberg port are in progress. This activity will realign the design footprint to provide greater optimisation.
- Planning for the next scheduled stage of environmental studies at both the mine and port locations has commenced.

## DL130 Bauxite Project: Tasmania

- The Environmental Effects Report (EER) was submitted to the EPA. The EER forms a significant part of the mine lease application.
- Preparations have been made to operate a small trial pit to provide a bulk bauxite sample for customer evaluation.



## **Bauxite Strategy**

The ABx strategy is to selectively produce metallurgical grade, cement grade and fertiliser grade bauxite, with a focus on profitability.

The largest project is Binjour, with a JORC compliant resource of 37 million tonnes, supporting 20-25 years production. In February 2022, ABx entered a JV with Alumin for the development of the Sunrise Bauxite Project, comprising a bauxite mine at Binjour plateau and port operations at Bundaberg in Queensland<sup>7</sup>. Alumin is an Australian special purpose vehicle company associated with our strategic marketing partner, Rawmin India, having extensive experience in funding long term sustainable investments in projects involving mining and bulk-shipping of metallurgical grade bauxite to end users around the world.

It is anticipated that the mine at Binjour will export 500,000 tonnes per year of metallurgical grade bauxite in its first year of production, then scale up to full operational capacity of 1.5 million tonnes per year. ABx plans to begin exporting product in H1 2025.

In Tasmania, ABx has a JORC compliant resource of 13.7 million tonnes across three deposits. ABx plans to recommence bauxite mining in Tasmania in Q3 2023, at the DL130 Bauxite Project. The primary products are likely to be cement grade and fertiliser grade bauxite.

An updated Business Plan presentation has been placed on the ABx website <a href="https://www.abxgroup.com.au">www.abxgroup.com.au</a>.

This announcement is approved for release by the board of directors.

## For further information please contact:

Dr Mark Cooksey Managing Director and CEO ABx Group

Mobile: +61 447 201 536

Email: mcooksey@abxgroup.com.au

Website: abxgroup.com.au

<sup>&</sup>lt;sup>7</sup> ASX Announcement 28 February 2022



## **Qualifying statements**

**General:** The information in this report that relate to Exploration Information and Mineral Resources are based on information compiled by Jacob Rebek and Ian Levy who are members of The Australasian Institute of Mining and Metallurgy and the Australian Institute of Geoscientists. Mr Rebek and Mr Levy are qualified geologists and Mr Levy is a director of Australian Bauxite Limited.

**Mainland**: The information relating to Mineral Resources on the Mainland was prepared and first disclosed under the JORC Code 2004. It has not been updated since to comply with the JORC Code 2012 on the basis that the information has not materially changed since it was last reported. Mr Rebek and Mr Levy have sufficient experience, which is relevant to the style of mineralisation and type of deposit under consideration and to the activity, which they are undertaking to qualify as a Competent Person as defined in the 2004 Edition of the Australasian Code for Reporting of exploration Results, Mineral Resources and Ore Reserves. Mr Rebek and Mr Levy have consented in writing to the inclusion in this report of the Exploration Information in the form and context in which it appears.

**Tasmania**: The information relating to Exploration Information and Mineral Resources in Tasmania has been prepared or updated under the JORC Code 2012. Mr Rebek and Mr Levy have sufficient experience, which is relevant to the style of mineralisation and type of deposit under consideration and to the activity, which they are undertaking to qualify as a Competent Person as defined in the 2012 Edition of the Australasian Code for Reporting of Exploration Results, Mineral Resources and Ore Reserves. Mr Rebek and Mr Levy have consented in writing to the inclusion in this report of the Exploration Information in the form and context in which it appears.

The information relating to REE Resources is extracted from the report entitled "Maiden REE Resource Estimate") created on 23 November 2022 and is available to view on https://www.abxgroup.com.au/site/investor-information/asx-announcements (2022). The company confirms that it is not aware of any new information or data that materially affects the information included in the original market announcement and, in the case of estimates of Mineral Resources or Ore Reserves, that all material assumptions and technical parameters underpinning the estimates in the relevant market announcement continue to apply and have not materially changed. The company confirms that the form and context in which the Competent Person's findings are presented have not been materially modified from the original market announcement.

#### **Disclaimer Regarding Forward Looking Statements**

This ASX announcement (Announcement) contains various forward-looking statements. All statements other than statements of historical fact are forward-looking statements. Forward-looking statements are inherently subject to uncertainties in that they may be affected by a variety of known and unknown risks, variables and factors which could cause actual values or results, performance or achievements to differ materially from the expectations described in such forward-looking statements.

ABx does not give any assurance that the anticipated results, performance or achievements expressed or implied in those forward-looking statements will be achieved.

#### **Patent**

Refined Ore Industries Ltd (ROIL) was the owner of the CORE process technology via ROIL's intellectual property company, Berkeley Process Technologies Pty. Ltd which issued a global exclusive licence for the aluminium-related portion of the CORE process technology to ABx in November 2017 and ABx has issued a global exclusive sub-licence to ALCORE when ALCORE was incorporated on 1 July 2018.

After a company restructure and expansion of the patent definition to cover isolation and extraction of mineral compounds, metals, metalloids, alloys and elements from waste streams, mineral ores, recyclable commodities, industrial by-products and mixed substances, the holding company is now named Core Refining Limited (CRL) and the intellectual property company is Core Intelligence Australia Pty Ltd (CIAL) which holds the Patent Application No. 2019904311 and the global exclusive licences to ABx and ALCORE continue in force.

CRL's CORE process technology involves the refining of a wide range of ore types using a combination of fluorine acids and related thermal energy process steps. The technology that is licensed to ABx and ALCORE by CRL is part of CRL's broader Core technology.

Table 1: Tenement information required under LR 5.3.3

Location
Inverell
Taralga
Penrose Quarry
Sunrise ML application
Binjour
Toondoon ML

Tasmania	
EL 7/2010	Conara
EL 9/2010	Deloraine
EL 18/2014	Prosser's Road
EL 10/2021	Rubble Mound

#### Notes:

No tenements were relinquished or granted. All tenements are in good standing, 100% owned and not subject to any third-party royalties nor are they encumbered in any way.



**Information required under Listing Rule 5.3.1**: Exploration expenditure reported during the quarter related to the REE program development (\$666,000), research conducted by Alcore with respect to its reported advancements (\$290,000).

Information required under Listing Rule 5.3.2: No mining production was conducted during the quarter.

**Information required under Listing Rule 5.3.5**: \$111,000 directors fees were paid to Paul Lennon, Ian Levy, Kenneth Boundy and Mark Cooksey for their services rendered.

## **Appendix 5B**

# Mining exploration entity or oil and gas exploration entity quarterly cash flow report

## Name of entity

ABx Group Limited		
ABN Quarter ended ("current quarter")		
14 139 494 885	31 March 2023	

Con	solidated statement of cash flows	Current quarter \$A'000	Year to date ( 3 months) \$A'000
1.	Cash flows from operating activities		
1.1	Receipts from customers	-	-
1.2	Payments for		
	(a) exploration & evaluation	(666)	(666)
	(b) development	(290)	(290)
	(c) production	-	-
	(d) staff costs	(138)	(138)
	(e) administration and corporate costs	(145)	(145)
1.3	Dividends received (see note 3)	-	-
1.4	Interest received	24	24
1.5	Interest and other costs of finance paid	-	-
1.6	Income taxes paid	-	-
1.7	Government grants and tax incentives	-	-
1.8	Other (Government RD/Innovation Grant)	3,777	3,777
1.9	Net cash from / (used in) operating activities	2,562	2,562

2.	Cash flows from investing activities		
2.1	Payments to acquire or for:		
	(a) entities	-	-
	(b) tenements	-	-
	(c) property, plant and equipment	(114)	(114)
	(d) exploration & evaluation	-	-
	(e) investments	-	-
	(f) other non-current assets	-	-

ASX Listing Rules Appendix 5B (17/07/20)

Con	solidated statement of cash flows	Current quarter \$A'000	Year to date ( 3 months) \$A'000
2.2	Proceeds from the disposal of:		
	(a) entities	-	-
	(b) tenements	-	-
	(c) property, plant and equipment	-	-
	(d) investments	-	-
	(e) other non-current assets	-	-
2.3	Cash flows from loans to other entities	-	-
2.4	Dividends received (see note 3)	-	-
2.5	Other (provide details if material)	-	-
2.6	Net cash from / (used in) investing activities	(114)	(114)

3.	Cash flows from financing activities		
3.1	Proceeds from issues of equity securities (excluding convertible debt securities)	-	-
3.2	Proceeds from issue of convertible debt securities	-	-
3.3	Proceeds from exercise of options	-	-
3.4	Transaction costs related to issues of equity securities or convertible debt securities	-	-
3.5	Proceeds from borrowings	-	-
3.6	Repayment of borrowings	-	-
3.7	Transaction costs related to loans and borrowings	-	-
3.8	Dividends paid	-	-
3.9	Other (Net proceed from issuing of equity securities – controlled entity)	-	-
3.10	Net cash from / (used in) financing activities	-	-

4.	Net increase / (decrease) in cash and cash equivalents for the period		
4.1	Cash and cash equivalents at beginning of period	2,057	2,057
4.2	Net cash from / (used in) operating activities (item 1.9 above)	2,562	2,562
4.3	Net cash from / (used in) investing activities (item 2.6 above)	(114)	(114)
4.4	Net cash from / (used in) financing activities (item 3.10 above)	-	-

Page 2

Con	solidated statement of cash flows	Current quarter \$A'000	Year to date ( 3 months) \$A'000
4.5	Effect of movement in exchange rates on cash held	-	-
4.6	Cash and cash equivalents at end of period	4,505	4,505

5.	Reconciliation of cash and cash equivalents at the end of the quarter (as shown in the consolidated statement of cash flows) to the related items in the accounts	Current quarter \$A'000	Previous quarter \$A'000
5.1	Bank balances	51	194
5.2	Call deposits	1,505	1,833
5.3	Bank overdrafts	-	-
5.4	Other (Held in trust)	2,949	30
5.5	Cash and cash equivalents at end of quarter (should equal item 4.6 above)	4,505	2,057

6.	Payments to related parties of the entity and their associates	Current quarter \$A'000
6.1	Aggregate amount of payments to related parties and their associates included in item 1	110
6.2	Aggregate amount of payments to related parties and their associates included in item 2	-
6.3 Include below any explanation necessary to under the transactions included in items 6. and 6.2		cluded in items 6.1
	\$109,724 director fee were paid to Paul Lennon and Mark Cooksey for their services rendered.	
	f any amounts are shown in items 6.1 or 6.2, your quarterly activity report must include a de ation for, such payments.	escription of, and an

7.	Financing facilities  Note: the term "facility' includes all forms of financing arrangements available to the entity.  Add notes as necessary for an understanding of the sources of finance available to the entity.	Total facility amount at quarter end \$A'000	Amount drawn at quarter end \$A'000
7.1	Loan facilities	-	-
7.2	Credit standby arrangements	-	-
7.3	Other (please specify)	-	-
7.4	Total financing facilities	-	-
7.5	Unused financing facilities available at qu	arter end	-
7.6	Include in the box below a description of each facility above, including the lender, interest rate, maturity date and whether it is secured or unsecured. If any additional financing facilities have been entered into or are proposed to be entered into after quarter end, include a note providing details of those facilities as well.		

8.	Estimated cash available for future operating activities	\$A'000
8.1	Net cash from / (used in) operating activities (item 1.9)	2,562
8.2	(Payments for exploration & evaluation classified as investing activities) (item 2.1(d))	-
8.3	Total relevant outgoings (item 8.1 + item 8.2)	2,562
8.4	Cash and cash equivalents at quarter end (item 4.6)	4,505
8.5	Unused finance facilities available at quarter end (item 7.5)	-
8.6	Total available funding (item 8.4 + item 8.5)	4,505
8.7	Estimated quarters of funding available (item 8.6 divided by item 8.3)	N/A
	Note: if the entity has reported positive relevant outgoings (ie a net cash inflow) in item 8.3, answer item 8.7 as "N/A". Otherwise, a figure for the estimated quarters of funding available must be included in item 8.7.	
	Kitan 0.7 in least the Committee of the	

8.8 If item 8.7 is less than 2 quarters, please provide answers to the following questions:

8.8.1 Does the entity expect that it will continue to have the current level of net operating cash flows for the time being and, if not, why not?

 8.8.2	Has the entity taken any steps, or does it propose to take any steps, to raise further cash to fund its operations and, if so, what are those steps and how likely does it believe that they will be successful?
Answer	:
N/A	

Answer: N/A

8.8.3	Does the entity expect to be able to continue its operations and to meet its business objectives and, if so, on what basis?
Answe	er:
N/A	
Note: w	here item 8.7 is less than 2 quarters, all of questions 8.8.1, 8.8.2 and 8.8.3 above must be answered.

## **Compliance statement**

- 1 This statement has been prepared in accordance with accounting standards and policies which comply with Listing Rule 19.11A.
- 2 This statement gives a true and fair view of the matters disclosed.

Date:	26 April 2023		
	·		
A (1 - 2 - 11	Mad 0 alon 050		
Authorised by:	Mark Cooksey, CEO(Name of body or officer authorising release – see note 4)		

#### Notes

- 1. This quarterly cash flow report and the accompanying activity report provide a basis for informing the market about the entity's activities for the past quarter, how they have been financed and the effect this has had on its cash position. An entity that wishes to disclose additional information over and above the minimum required under the Listing Rules is encouraged to do so.
- If this quarterly cash flow report has been prepared in accordance with Australian Accounting Standards, the definitions in, and provisions of, AASB 6: Exploration for and Evaluation of Mineral Resources and AASB 107: Statement of Cash Flows apply to this report. If this quarterly cash flow report has been prepared in accordance with other accounting standards agreed by ASX pursuant to Listing Rule 19.11A, the corresponding equivalent standards apply to this report.
- 3. Dividends received may be classified either as cash flows from operating activities or cash flows from investing activities, depending on the accounting policy of the entity.
- 4. If this report has been authorised for release to the market by your board of directors, you can insert here: "By the board". If it has been authorised for release to the market by a committee of your board of directors, you can insert here: "By the [name of board committee eg Audit and Risk Committee]". If it has been authorised for release to the market by a disclosure committee, you can insert here: "By the Disclosure Committee".
- 5. If this report has been authorised for release to the market by your board of directors and you wish to hold yourself out as complying with recommendation 4.2 of the ASX Corporate Governance Council's *Corporate Governance Principles and Recommendations*, the board should have received a declaration from its CEO and CFO that, in their opinion, the financial records of the entity have been properly maintained, that this report complies with the appropriate accounting standards and gives a true and fair view of the cash flows of the entity, and that their opinion has been formed on the basis of a sound system of risk management and internal control which is operating effectively.